



Application software

Line coupler

Electrical / Mechanical characteristics : see product information

	Order number	Product designation	Application software ref.	TP device RF devices	.
TYF130			Two applications available:		
10.0 Am	TYF130	Line coupler	- C00E01 (ETS3 and ETS4) - C00F11 (ETS 4.1 or higher)	-	



Summary

1.	PRESENTATION	
1.1	Functional description:	3
1.2	Illustration:	
1.3	Dimensions:	
1.4	Controls and displays:	
2.	TECHNISCHE DATEN	ε
3.	FUNCTIONAL DESCRIPTION	7
3.1	Device working as an area / line coupler	
3.1.	.1 General	7
3.1.	.2 Commissioning	8
3.1.	.3 Topologie	8
3.2	Function as an repeater	10
3.2.	.1 General	10
3.2.	.2 Commissioning	10
3.2.	.3 Topology	10
4.	APPLICATION:	12
4.1	Coupler / Repeater C00E01	12
4.1.	.1 Scope of functions	12
4.1.		
4.2	Coupler/repeater C00F11 (only for ETS4 from version 4.1)	
4.2.	.1 Range of functions	16
4.2.	.2 Parameter	17
5.	USE OF APPLICATION PROGRAMS	
5.1	Application coupler/amplifier C00E01	
5.2	Application coupler/amplifier C00F11 (from ETS4.1)	23
6	CENEDAL DEMADICS	2/



1. Presentation

1.1 Functional description:

The area/line coupler interconnects two KNX lines into a logical function area ensuring at the same the electrical separation between these lines. Each bus line of a KNX installation can thus be operated electrically independently from other bus lines.

The exact function of the device is determined by the selected parameterization and by the physical address. The device can be used as an area coupler, line coupler or line repeater for implementing line segments in existing and new KNX installations.

- Used as a line coupler (LC) (physical address: X.X.0): Connection of a subordinate line (line) to a higher-order line (main line) optionally with and without filter function for group communication. The coupler is logically assigned to the subordinate line by way of its physical address. The coupler is supplied with power from the higher-level line (main line).
- Used as an area coupler (AC) (physical address: X.0.0) Connection of a subordinate line (main line) to a higher-order line (backbone bus) optionally with and without filter function for group communication. The coupler is logically assigned to the subordinate line by way of its physical address. The coupler is supplied with power from the higher-level line (backbone bus).
- Used as a line repeater (LR) (physical address: X.X.X):

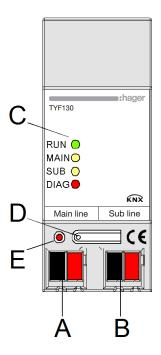
 By using a line repeater, a line (64 devices max.) can be expanded by a further line segment (further 64 devices). With a maximum of 3 line repeaters in parallel per line, the highest maximum number of 256 devices in a line (including LRs) can then be realized. The line repeater has no filter tables so that all group telegrams will always be transmitted unfiltered.

Each line (backbone bus, main line, line) or each line segment requires a separate power supply.

There is a specific application program (coupler/repeater C00F11) with extended functions for the ETS4 (from version 4.1). This supports the full address range (groups 0-31) for the filter function and includes additional parameters.



1.2 Illustration:



1.3 Dimensions:

Width: 36 mm; 2 modules

Height: 90 mm; Depth: 70 mm;

1.4 Controls and displays:

A Bus connection terminal for higher-order line (HL)
B Bus connection terminal for subordinate line (UL)

C Status LED:

LED "RUN" (green): signals the ready-for-operation state of the area / line coupler

permanently OFF: device OFF, no power on higher-order line

permanently ON: device ON, power on both lines

flashing: device ON, no power on subordinate line

LED "HL" (yellow): receiving data on higher-order line

LED "UL" (yellow): receiving data on subordinate line

LED "DIAG" (red): telegram transmission in group communication (groups 0-13).

Signalling is parameter-dependent.

permanently OFF: <u>Application coupler/repeater C00E01</u>

The parameters "Group telegrams main line ⇒ Line" and "Group telegrams line ⇒ Main line are parameterized to

"block" or "filter".



Application coupler/repeater C00F11

The parameters "Group telegrams groups 0-13" for telegrams "Main line ⇒ Line" and "Line ⇒ Main line" are

parameterized to "block" or "filter".

In these cases, group telegrams of the groups 0-13 are filtered or blocked completely according to the filter table loaded depending on the parameterization.

permanently ON:

Application coupler/repeater C00E01

The parameters "Group telegrams main line ⇒ Line" or "Group telegrams line ⇒ Main line" are parameterized to "transmit unfiltered" or the device works as a line repeater.

Application coupler/repeater C00F11

The parameters "Group telegrams groups 0-13" for telegrams " Main line ⇒ Line" or "Line ⇒ Main line parameterized to "transmit unfiltered" or the device works as a line repeater.

In these cases, group telegrams of the groups 0-13 (or all group addresses for parameterization as repeater) are always forwarded.

The parameters "Group telegrams groups 14-31" for telegrams "Main line ⇒ Line" or "Line ⇒ Main line" of the application "coupler/repeater C00F11" have no influence on the LED "DIAG".

After complete start-up of the KNX installation, it is recommended to set the telegram transmission parameter to "Filter" and to load filter tables.

- D programming key
- E programming LED (red)



2. Technische Daten

Type of protection IP 20 (acc. to EN 60529) **Safety class:** III (in acc. with EN 61140)

Mark of approval: KNX

Ambient temperature: -5 °C ... + 45 °C

Storage temperature: - 25 °C ... + 70 °C (storage above + 45 °C reduces the lifetime)

Type of fastening: snap-fastening on DIN rail (no data rail required)

KNX supply

Voltage: 21 – 32 V DC SELV (from higher-order line)

Power consumption:

higher-order line: approx. 120 – 190 mW **subordinate line**: approx. 170 – 260 mW

Current

higher-order line: approx. 6 mA approx. 8 mA

Connection: with KNX connecting / branching terminal

(higher-order line and subordinate line separated)

Response to bus voltage failure:

higher-order line: The device is not functional. All LEDs are off.

subordinate line: Functioning of the device on the higher-order line is not affected.

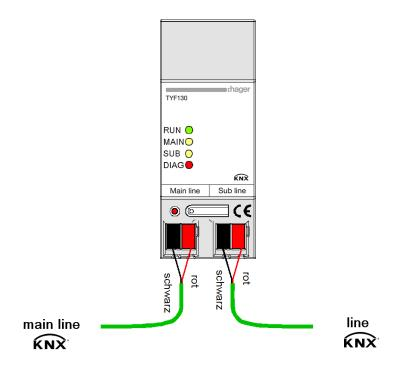
Telegrams are evaluated, programming is possible, all LEDs are

functional.

Response to bus After an initialization phase of ca. 1 s including the LED test, the device is

voltage return ready to operate.

Wiring diagram: Terminals:





Hardware information

- After switch-on or after applying the bus voltage from the higher-order line, an LED test is started. During this test, all LEDs are switched on briefly and then off again beginning with the uppermost LED ("RUN"). After this test, the device is ready for operation and the LEDs indicate the device status.
- The filter tables are stored in a non-volatile memory (flash). This means that the stored addresses are not lost after a bus voltage failure and that no internal backup battery is required.

3. Functional description

The device can be used as an area or a line coupler or alternatively as a line repeater. The type of function depends on the assignment of the physical address and on the parameterization of the device (parameter "Function as").

3.1 Device working as an area / line coupler

3.1.1 General

The area / line coupler interconnects two KNX lines into a logical function area ensuring at the same the electrical separation between these lines. Each bus line of a KNX installation can thus be operated electrically independently from other bus lines.

With a coupler a distinction is made as to whether it forwards telegrams with the addressing via physical addresses (e. g. telegrams that are transmitted from the ETS to a device during a commissioning as in the case of an application download) or group telegrams (communication by means of group addresses during ongoing operation of a KNX installation, e.g. light switching).

To forward physically addressed telegrams it is important that the coupler knows its own physical address and thus its 'line affiliation' is defined. The coupler compares the destination address of a received telegram with its own line address and transmits or does not transmit the telegram depending on the sending direction. This behaviour of the coupler is preset in the "coupler/repeater 900 F01" application and cannot be changed. The behaviour is parameterizable in the specific ETS4 application "Coupler/Repeater C00F11".

With regard to the group communication the behaviour of the coupler can be configured depending on the sending direction. Thus, it either forwards all group telegrams or blocks them. During ongoing operation of a system, a filter table can be loaded into the coupler particularly to reduce the bus load on the lines. In the course of this, the coupler only forwards the group telegrams whose group address is entered in the filter table.

The main groups "14" to "31" in the application "coupler/repeater C00E01" are an exception to this. All addresses belonging to these main groups longer fit in the filter table due to the limited address size of the ETS2 and ETS3 on the basis of older types of couplers. These addresses can be blocked or forwarded separately by the parameter "Main group 14/15". The main groups 16-31 are also supported in the configuration as from ETS4. In this case, telegrams of the upper main groups (14-31) in the application program "Coupler/Repeater C00E01" are blocked or forwarded by the parameter "main group 14/15". It is only possible for the upper main groups to also be entered in the filter table and optionally filtered when the ETS4 specific application program "coupler/repeater C00F11" is used.

The filter table is generated by the ETS and programmed into the coupler during a download of the "application" or partial download of the "Group addresses".



The coupler always forwards broadcast telegrams (e.g. ETS Management telegrams - check whether devices are in the programming mode etc.).

3.1.2 Commissioning

During commissioning of a project with area / line couplers, the following sequence of operations should be observed:

- 1. Project design of the KNX installation (physical address, group addresses, parameters)
- 2. At first, the physical addresses of the couplers and their application programs must be programmed and then the physical addresses of the other KNX devices. Thereafter, the applications can be loaded into the KNX devices (actuators, sensors, etc.). For testing of a KNX installation, especially in the modification phase before project design completion, it is recommended to set the parameters "Group telegrams main line ⇒ line" and "Group telegrams line ⇒ main line" at first to "Transmit all". This means that any programmed filter tables are not yet taken into account in the testing phase.
- 3. The filter tables can then be generated on completion of project design and commissioning (in the ETS 2 under menu item: Commissioning/Project design generating filter tables / ETS 3 generates them automatically).
- 4. Finally, the filter tables should be programmed into the couplers. The filter tables are loaded automatically when the complete application is downloaded or also during partial programming of the "group addresses".

3.1.3 Topologie

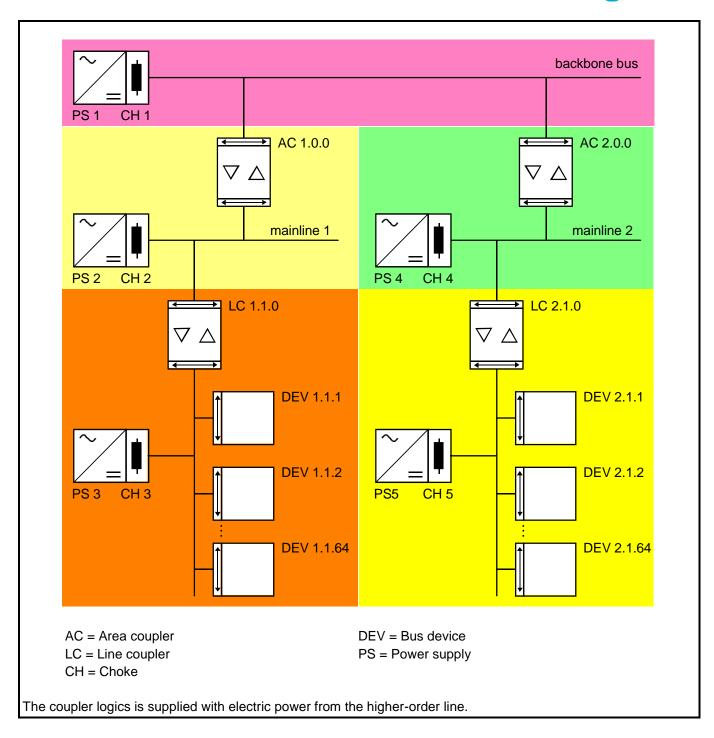
The area / line coupler transmits telegrams between a subordinate line and a higher-order line (line coupler: line - main line, area coupler: main line - backbone bus) In the project design phase, the function of the device is defined by the physical address as follows:

```
    Area coupler (AC)
    A.0.0
    (1 ≤ A ≤ 15)
    Line coupler (LC)
    A.L.0
    (1 ≤ A ≤ 15, 1 ≤ L ≤ 15)
```

Each line has a power supply (PS) of its own and is electrically isolated from the bus. With line couplers, up to 15 lines can be grouped into an area. With area couplers (AC), up to 15 areas can be interconnected.

From a logical point of view, area / line couplers are assigned to the pertaining subordinate line. The hierarchy of line and area couplers in a KNX system is thus as follows:







3.2 Function as an repeater

3.2.1 General

The line repeater interconnects a KNX line with a line segment to form a logical functional area ensuring at the same the electrical separation between these partial areas. By using a line repeater, a line (64 devices max.) can be expanded by a further line segment (further 64 devices). With a maximum of 3 line repeaters in parallel per line, the highest maximum number of 256 devices in a line (including LVs) can then be realized. The line segments can be operated electrically independently of one another.

A line repeater either transmits telegrams using addressing by means of physical addresses (e.g. during start-up) or group telegrams (e.g. communication via group addresses during regular operation of an KNX installation).

The line repeater has no filter tables so that all group telegrams will always be transmitted unfiltered. For transmitting physically addressed telegrams, it is important that the coupler knows its own physical address, i.e. its assignment to a line is fixed. The coupler compares the target address of a telegram received with his own line address and - depending on the transmitting direction - either forwards the telegram or not. This behaviour of the coupler is part of its fixed program and cannot be changed.

A line repeater always forwards broadcast telegrams.

Connecting several line repeaters in series is not permitted.

3.2.2 Commissioning

During commissioning of a project with line repeaters, the following sequence of operations should be observed:

- 1. Project design of the KNX installation (physical address, group addresses, parameters)
- 2. As a first step, program the physical addresses of the area / line couplers, if any.
- 3. Then, program the physical addresses of the line repeaters and their application programs.
- 4. Transfer the application programs of the couplers.
- 5. As a last step, program the physical addresses of the other KNX devices. Thereafter, the applications can be loaded into the KNX devices (actuators, sensors, etc.).

The line repeater can be programmed from the higher-order and also from the subordinate line.

3.2.3 Topology

To connect more than 64 devices to a line, line repeater (LR) can be used to create 4 line segments max. each of which can accommodate up to further 64 devices. Each line or each line segment has a power supply (PS) of its own and is electrically isolated from the other line segments. The line repeater transmits telegrams between the different line segments without filtering the group communication.

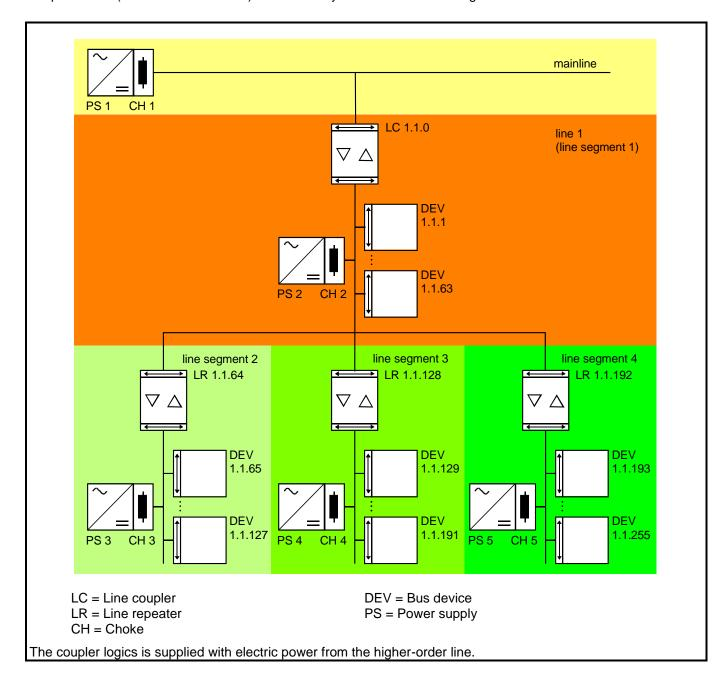
In the project design phase, the function of the device is defined by the physical address as follows:

$$0 \le A \le 15$$

 $0 \le L \le 15$
 $1 \le D \le 255$



Line repeaters must be connected in parallel since a telegram is routed due to the routing counter via 6 couplers max. (LR-LC-AC-AC-LC-LR) The hierarchy of a line with 4 line segments max. is thus as follows:





4. Application:

4.1 Coupler / Repeater C00E01

4.1.1 Scope of functions

• The device can be parameterized as a coupler or as an repeater

Function as coupler:

- Depending on the physical address, use as line or area coupler
- Reduced bus load due to filter function (filter table) if used as a coupler
- Forwarding of group telegrams (Line ⇒ Main Line, Main Line ⇒ Line) parameterizable
- Telegram repetitions in case of transmission errors presettable
- Telegram confirmation parameterizable

Function as repeater:

- Expansion of a line into a maximum of 4 line segments with up to 64 devices per segment
- Telegram repetitions in case of transmission errors presettable



4.1.2 Parameters

Description:	Values:	Comment:
Configuration		
Function as	Area / Line coupler Repeater	This parameter defines the functions of the device. In addition, it is important to assign a correct physical address corresponding to the functions of the device. (cf. functional description).
Selection (for configura	ation as "Area / line coupler")	
Group telegrams main line → line		Defines whether group telegrams from the higher-order line (main line) are transmitted to the subordinate line (line).
	block	All group telegrams will be blocked. No group telegram can pass the coupler.
	transmit unfiltered	All group telegrams will be transmitted. The filter table will be disregarded.
	filter	In accordance with the filter table generated and programmed in the ETS, group telegrams are either transmitted or blocked selectively.
		This parameter influences the behaviour of the red diagnosis LED. When this parameter is set to "transmit unfiltered", the LED is lit up.
Group telegrams line → main line		Defines whether group telegrams are transmitted from the subordinate line (line) to the higher-order line (main line).
	block	All group telegrams will be blocked. No group telegram can pass the coupler.
	transmit unfiltered	All group telegrams will be transmitted. The filter table will be disregarded.
	filter	In accordance with the filter table generated and programmed in the ETS, group telegrams are either transmitted or blocked selectively.
		This parameter influences the behaviour of the red diagnosis LED. When this parameter is set to "transmit unfiltered", the LED is lit up.



Repetitions in case of	No	A group telegram transmitted by the coupler is
transmission errors with	Yes	checked for transmission errors.
group telegrams on higher-		This parameter determines whether the telegram
order line		is to be repeated on reception of a BUSY or a
order inte		NACK confirm signal or in the absence of the
		ACK confirm signal on the higher-order line (HL).
		/ tert derimin dignal en and nighter erael mile (112).
Repetitions in case of	No	A telegram transmitted by the coupler is checked
transmission errors with	Yes	for transmission errors in case of physical
physical addressing on		addressing.
higher-order line		This parameter determines whether the telegram
3		is to be repeated on reception of a BUSY or a
		NACK confirm signal or in the absence of the
		ACK confirm signal on the higher-order line (HL).
		The result of th
Repetitions in case of	No	A group telegram transmitted by the coupler is
transmission errors with	Yes	checked for transmission errors
group telegrams on		This parameter determines whether the telegram
subordinate line		is to be repeated on reception of a BUSY or a
		NACK confirm signal or in the absence of the
		ACK confirm signal on the subordinate line (UL).
Repetitions in case of	No	A telegram transmitted by the coupler is checked
transmission errors with	Yes	for transmission errors in case of physical
physical addressing on		addressing.
subordinate line		This parameter determines whether the telegram
		is to be repeated on reception of a BUSY or a
		NACK confirm signal or in the absence of the
		ACK confirm signal on the subordinate line (UL).
Main group 14/45		All addresses halonaing to the main groups 4.4
Main group 14/15		All addresses belonging to the main groups 14
		and 15 no longer fit into the filter table due to the limited address size of the ETS2 and ETS3 and
		the older types of couplers. Such addresses can
		be blocked or forwarded separately by this
		parameter. The main groups 16-31 are also
		supported in the configuration as from ETS4. In
		this case, telegrams of the upper main groups
		(14-31) are blocked or forwarded by this
		parameter.
	block	All group telegrams with the main group 14 to 31
	Diodic	are blocked.
	transmit all	All group telegrams with the main group 14 to 31
		are forwarded.
		This parameter has no influence the behaviour of
		the red diagnosis LED.



	1	1
Telegram confirmation on main line		This parameter defines the cases in which the device confirms the telegrams received on the main line / backbone bus
	always	On principle, the coupler confirms every telegram received on the higher-order line.
	only if transmitted	On principle, the coupler confirms on the higher- order line only those telegrams transmitted to the subordinate line
Telegram confirmation on line		This parameter defines the cases in which the device confirms the telegrams received on the subordinate line.
	always	On principle, the coupler confirms every telegram received on the subordinate line.
	only if transmitted	On principle, the coupler confirms on the subordinate line only those telegrams transmitted to the higher-order main line / backbone bus.
Selection (for configura	ation as "Repeater")	
Repetitions in case of	No	A group telegram transmitted by the coupler is
transmission errors with	Yes	checked for transmission errors
group telegrams on higher-		This parameter determines whether the telegram
order line		is to be repeated on reception of a BUSY or a NACK confirm signal or in the absence of the ACK confirm signal on the higher-order line (HL).
Repetitions in case of	No	A telegram transmitted by the coupler is checked
transmission errors with		for transmission errors in case of physical
physical addressing on	Yes	addressing.
higher-order line		This parameter determines whether the telegram
		is to be repeated on reception of a BUSY or a
		NACK confirm signal or in the absence of the
		ACK confirm signal on the higher-order line (HL).
Repetitions in case of transmission errors with	No Yes	A group telegram transmitted by the coupler is checked for transmission errors.
group telegrams on		This parameter determines whether the telegram
subordinate segment		is to be repeated on reception of a BUSY or a
		NACK confirm signal or in the absence of the
		ACK confirm signal on the subordinate segment (UL).
Repetitions in case of	No	A telegram transmitted by the coupler is checked
transmission errors with	Voc	for transmission errors in case of physical
physical addressing on	Yes	addressing.
subordinate segment		This parameter determines whether the telegram
		is to be repeated on reception of a BUSY or a
		NACK confirm signal or in the absence of the
		ACK confirm signal on the subordinate segment
		(UL).



4.2 Coupler/repeater C00F11 (only for ETS4 from version 4.1)

4.2.1 Range of functions

• The function as coupler or repeater is parameterizable

Function as a coupler:

- Use as line or area coupler depending on the physical address
- Reduced bus load due to filter function (filter table) if used as a coupler
- Support of the full address range (groups 0-31) for filter function
- Forwarding of group telegrams (Line

 → Main Line, Main Line

 → Line) parameterizable
- Forwarding of physically addressed telegrams (Line ⇒ Main Line, Main Line ⇒ Line) parameterizable
- Telegram repetitions in case of transmission errors for group, broadcast and physically addressed telegrams presettable separately
- Telegram confirmation for group and physically addressed telegrams separately parameterizable

Function as repeater:

- Expansion of a line into a max. 4 line segments with up to 64 devices per segment
- Telegram repetitions in case of transmission errors for group, broadcast and physically addressed telegrams presettable separately



4.2.2 Parameter

Description:	Values:	Comment:
Configuration	·	
Function as	Area / Line coupler	This parameter defines the functions of the device.
	Repeater	In addition, it is important to assign a correct physical address corresponding to the functions of the device. (cf. functional description).
Selection (for conf	iguration as "Area / line coupler	')
Group telegrams	<u> </u>	Defines whether group telegrams of the
main line → line		groups
group telegrams		0-13 from the higher-order line (main line)
groups 0-13		are transmitted to the subordinate line (line).
	transmit unfiltered	All group telegrams of the groups 0 to 13 are transmitted. The filter table will be disregarded.
	block	All group telegrams of the groups 0-13 are blocked. No group telegram of the groups 0-13 can pass the coupler.
	filter	In accordance with the filter table generated and programmed in the ETS, group telegrams of the groups 0-13 are either transmitted or blocked selectively.
		This parameter influences the behaviour of the red diagnosis LED. As soon as this parameter is set to "transmit unfiltered", the LED is lit up.
Group telegrams		Defines whether group telegrams of the
main line → line group telegrams groups 14-31		groups 14-31 from the higher-order line (main line) are transmitted to the subordinate line (line).
	transmit unfiltered	All group telegrams of the groups 14-31 are forwarded. The filter table will be disregarded.
	block	All group telegrams of the groups 14-31 are blocked. No group telegram of the groups 14-31 can pass the coupler.
	filter	In accordance with the filter table generated and programmed in the ETS, group telegrams of the groups 14-31 are either transmitted or blocked selectively.
		This parameter does not influence the behaviour of the red diagnosis LED.



Telegrams	T	Defines whether physically addressed telegrams
Main Line -> Line		from the higher-order line (main line) are transmitted
physically addressed telegrams		to the subordinate line (line).
	transmit unfiltered	All physically addressed telegrams are transmitted.
	block	All physically addressed telegrams are blocked. No physically addressed telegram can pass the coupler.
	filter (depending on target & coupler address)	Only physically addressed telegrams are transmitted whose target address matches the line address of the coupler. All other physically addressed telegrams are blocked.
Telegrams Line -> Main Line Group telegrams Groups 0-13		Defines whether group telegrams of the groups 0-13 from the subordinate line (line) are transmitted to the the higher-order line (main line).
G10ups 0-13	transmit unfiltered	All group telegrams of the groups 0 to 13 are transmitted. The filter table will be disregarded.
	block	All group telegrams of the groups 0-13 are blocked. No group telegram of the groups 0-13 can pass the coupler.
	filter	In accordance with the filter table generated and programmed in the ETS, group telegrams of the groups 0-13 are either transmitted or blocked selectively.
		This parameter influences the behaviour of the red diagnosis LED. As soon as this parameter is set to "transmit unfiltered", the LED is lit up.
Telegrams Line -> Main Line Group telegrams Groups 14-31		Defines whether group telegrams of the groups 14-31 from the higher-order line (main line) are transmitted to the subordinate line (line).
Gloups 1101	transmit unfiltered	All group telegrams of the groups 14-31 are forwarded. The filter table will be disregarded.
	block	All group telegrams of the groups 14-31 are blocked. No group telegram of the groups 14-31 can pass the coupler.
	filter	In accordance with the filter table generated and programmed in the ETS, group telegrams of the groups 14-31 are either transmitted or blocked selectively.
		This parameter does not influence the behaviour of the red diagnosis LED.



Telegrams		Defines whether physically addressed
Line -> Main Line		telegrams from the subordinate line (line) are
physically addressed		transmitted to the higher-order line (main line).
telegrams		
	transmit unfiltered	All physically addressed telegrams are
		transmitted.
	block	All physically addressed telegrams are blocked.
		No physically addressed telegram can pass the coupler.
		·
	filter (depending on target	Only physically addressed telegrams are
	& coupler address)	transmitted whose target address does not
		match the line address of the coupler.
		Physically addressed telegrams whose target
		address match the coupler address are
		blocked.
Repetitions in case of	No	A group telegram transmitted by the coupler is
transmission errors	Yes	checked for transmission errors.
with group telegrams on		This parameter determines whether the
higher-order line		telegram is to be repeated on reception of a
		BUSY or a NACK confirm signal or in the
		absence of the ACK confirm signal on the
		higher-order line (HL).
Repetitions in case of	No	A broadcast telegram transmitted by the
transmission errors	Yes	coupler is checked for transmission errors.
with broadcast telegrams on		This parameter determines whether the
higher-order line		telegram is to be repeated on reception of a
		BUSY or a NACK confirm signal or in the
		absence of the ACK confirm signal on the
		higher-order line (HL).
Repetitions in case of	No	A telegram with physical addressing transmitted
transmission errors	Yes	by the coupler is checked for transmission
with physically addressed		errors.
telegrams on higher-order		This parameter determines whether the
line		telegram is to be repeated on reception of a
		BUSY or a NACK confirm signal or in the
		absence of the ACK confirm signal on the
		higher-order line (HL).
Repetitions in case of	No	A group telegram transmitted by the coupler is
transmission errors	Yes	checked for transmission errors.
with group telegrams on	1.55	This parameter determines whether the
subordinate line		telegram is to be repeated on reception of a
		BUSY or a NACK confirm signal or in the
		absence of the ACK confirm signal on the
		subordinate line (SL).
		. ,
	ı	<u>. </u>



Repetitions in case of transmission errors with broadcast telegrams on subordinate line	No Yes	A broadcast telegram transmitted by the coupler is checked for transmission errors. This parameter determines whether the telegram is to be repeated on reception of a BUSY or a NACK confirm signal or in the absence of the ACK confirm signal on the subordinate line (SL).
Repetitions in case of transmission errors with physically addressed telegrams on subordinate line	No Yes	A telegram with physical addressing transmitted by the coupler is checked for transmission errors. This parameter determines whether the telegram is to be repeated on reception of a BUSY or a NACK confirm signal or in the absence of the ACK confirm signal on the subordinate line (SL).
Telegram confirmation on main line Group telegrams		It is possible to define when the device confirms the group telegrams received on the higher-order main line / backbone bus.
	always	The coupler always confirms on the higher-order line every group telegram received.
	only if transmitted	The coupler confirms on the higher-order line only those group telegrams transmitted to the subordinate line.
Telegram confirmation on main line physically addressed telegrams		It is possible to define when the device confirms the physically addressed telegrams received on the higher-order main line / backbone bus.
	always	The coupler always confirms on the higher- order line every physically addressed telegram received.
	only if transmitted	The coupler confirms on the higher-order line only the physically addressed telegrams transmitted to the subordinate line.
	always reject (NACK) !	The coupler rejects on the higher-order line all physically addressed telegrams received and sends a NACK-Confirm. No physically addressed telegram can pass the coupler. The coupler cannot be physically addressed from the higher-order line (no download possible). Note: This setting cannot be parameterized on both lines.



Talagram confirmation on		It is possible to define when the device confirme
Telegram confirmation on line		It is possible to define when the device confirms the group telegrams received on the
Group telegrams		subordinate line.
	ahuaua	
	always	The coupler always confirms on the subordinate line every group telegram received.
		inic overy group telegram received.
	only if transmitted	The coupler confirms on the subordinate line
		only the group telegrams transmitted to the
		higher-order line.
Telegram confirmation on		It is possible to define when the device
line		confirms the physically addressed telegrams
physically addressed telegrams		received on the subordinate line.
telegrams	always	The coupler always confirms on the subordinate
	·	line every physically addressed telegram
		received.
	only if transmitted	The coupler confirms on the subordinate line
		only the physically addressed telegrams
		transmitted to the higher-order line.
	always reject (NACK) !	The coupler rejects on the subordinate line all
		physically addressed telegrams received and
		sends a NACK-Confirm.
		No physically addressed telegram can pass the
		coupler. The coupler cannot be physically addressed from the subordinate line (no
		download possible).
		Note: This setting cannot be
		parameterized on both lines.
Selection (for configura	l ation as "Repeater")	
Denetitions in sees of	Ne	A supplied to the supplied to the supplied in
Repetitions in case of transmission errors with	No Yes	A group telegram transmitted by the coupler is checked for transmission errors.
group telegrams on higher-		This parameter determines whether the
order line		telegram is to be repeated on reception of a
		BUSY or a NACK confirm signal or in the
		absence of the ACK confirm signal on the
		higher-order line (HL).
Repetitions in case of	No	A broadcast telegram transmitted by the
transmission errors with	Yes	coupler is checked for transmission errors.
broadcast telegrams on higher-order line		This parameter determines whether the telegram is to be repeated on reception of a
Ingher-order line		BUSY or a NACK confirm signal or in the
		absence of the ACK confirm signal on the
		higher-order line (HL).



No	A telegram with physical addressing transmitted
-	by the coupler is checked for transmission
103	errors.
	This parameter determines whether the
	telegram is to be repeated on reception of a
	BUSY or a NACK confirm signal or in the
	absence of the ACK confirm signal on the
	higher-order line (HL).
	riigher order line (FIL).
No	A group telegram transmitted by the coupler is
Yes	checked for transmission errors.
	This parameter determines whether the
	telegram is to be repeated on reception of a
	BUSY or a NACK confirm signal or in the
	absence of the ACK confirm signal on the
	subordinate line (SL).
	A broadcast telegram transmitted by the
Yes	coupler is checked for transmission errors.
	This parameter determines whether the
	telegram is to be repeated on reception of a
	BUSY or a NACK confirm signal or in the
	absence of the ACK confirm signal on the
	subordinate line (SL).
No	A telegram with physical addressing transmitted
	by the coupler is checked for transmission
100	errors.
	This parameter determines whether the
	telegram is to be repeated on reception of a
	BUSY or a NACK confirm signal or in the
	absence of the ACK confirm signal on the
	subordinate line (SL).
	, ,
	Yes



5. Use of application programs

The differences in the range of functions and the parameterization of the application programs "Coupler/Repeater C00E01" and "Coupler/Repeater C00F11" (only for ETS4) are listed below. These differences should be noted when using and particularly when interchanging the applications among each other.

5.1 Application coupler/amplifier C00E01

- The filter function (filter table) supports the groups 0-13. The groups >13 can be blocked or forwarded separately by a parameter.
- Physically addressed telegrams are always transmitted depending on the target and coupler address. The behaviour cannot be changed.
- Telegram repetitions in case of transmission errors are for group telegrams and physically addressed telegrams must be activated (max. 3 repetitions) or deactivated separately.
 A separate setting for broadcast telegrams is not possible. Broadcast telegrams in case of transmission errors are handled like group telegrams.
- Telegram confirmations on a line for group telegrams and physically addressed telegrams ("always" or "only when forwarding") only mutually adjustable.

5.2 Application coupler/amplifier C00F11 (from ETS4.1)

- The filter function (filter table) supports the full address range (groups 0-31). The groups 0-13 and 14-31 are to be parameterized separately.
- Physically addressed telegrams can optionally be transmitted unfiltered, blocked or filtered depending on the target and coupler address. The behaviour for each transmission direction can be

adjusted separately...

- Telegram repetitions in case of transmission errors for group telegrams are physically addressed telegrams and broadcast telegrams must be activated (max. 3 repetitions) or deactivated separately.
- Telegram confirmations on a line for group telegrams and physically addressed telegrams ("always" or "only when forwarding") separately adjustable.
 For physically addressed telegrams the telegram confirmation on one line (main line or

line) can additionally be parameterized to "always reject (NACK)!". In this parameter setting physical access (parameterization/commissioning) from this line to the coupler and the other line is no longer possible (protection function).

Note:

If the diagnostic function "Device info" is applied by the ETS2/ETS3 on a device that was previously commissioned with the ETS4 specific application "coupler/repeater C00F11" (from ETS 4.1), then the data read out is invalid and does not correspond to the current parameterization of the device. The correct data is only read out via the diagnostic function "Device info" of the ETS4.



6. General remarks

- Deactivating the telegram repetition (repetition on reception of a BUSY or a NACK confirm signal or in the absence of the ACK confirm signal) of the device reduces the bus load but also reduces the transmission security.
- The device can be programmed via the higher-order line or subordinate line (phys. address, filter tables, etc.). In addition, commissioning is possible from each line of the KNX installation. It should be noted that the higher-order line (HL) must be connected to bus voltage in order to program.